

C430 DYNAMIC DRIVING AT ITS MOST ELEGANT.



MAKE A RENDEZVOUS WITH THE SUN.

CANADA A MANTA

LARGE BATHING PLATFORM

Hydraulically operated and highly comfortable. The built-in steps unfold as the platform is lowered, providing a safe access to the sea.

OPEN AIR COCKPIT GRILL

Stay among your family and friends while cooking. With the smartly placed outdoor grill, fresh barbecued delights can be served directly from the bathing platform.

VERSATILE SEATING AREAS

The cockpit and bow area can be either prepared for seating or sunbathing. Enjoy two sundecks, two sociable places or a mix of both possibilities.

3 DOUBLE CABINS ACROSS 43 FEET

Exclusive in the entire boating world: the C430 is the first yacht of this class to offer three comprehensively equipped and luxuriously fitted double cabins on request.

TWO ROOFS FOR A SUNNY FEELING

Open the two electric roofs and let the sunshine accompany your summer holiday! No other 40-footer gives you that feel of driving a cabriolet.

UNLIMITED PANORAMIC VIEW

Stunning seascapes wherever you look! The panoramic windows are beyond compare in this class. The amount of light inside is unique.





FORGET ABOUT TIME – IN THE STYLE OF MODERN TIMES.


Modern yacht design does not compromise a spacious, lofty feeling. It is pioneering in its aesthetics and the ultimate symbol of quality of life. It is extremely versatile, impressively dynamic and wonderfully relaxing. Put simply: it is the Sealine C430.







The gentle breeze, the warm sunrays, the scent of ocean air – life at sea is life under blue skies. Enjoy a luxurious summer terrace with all the extras every day at the cockpit. An electric soft top provides shade, while the table can be lowered to give additional space in a second. The bar with stainless steel handrail creates a harmonious transfer to the kitchen, where you can also revel in the feeling of freedom when the back window is open.







Thanks to impressive glass facades, you have an unparalleled panoramic view that goes beyond all other yachts of this class. The floor-to-ceiling saloon windows guarantee breathtaking scenes from any seat. You even have a view of the blue or starry skies, especially beautiful when the sunroof is open. Spacious hull windows perfectly round out the open feeling. While your eyes wander outside, the sunshine always finds its way in.



enjoy the LIGHT

feel the

combine functionality with SPACE DESIGN

All Sealine yachts are born of the same values: They feature wide interior spaces, an amazing quantity of natural light and outstanding design with German engineering inside. As for these trademarks, the C430 displays the true spirit of Sealine.










TAKE A FRONT ROW SEAT TO SEE LIFE IN ALL ITS BEAUTY.

The cockpit, the bathing platform or the lounge on the bow after all? On the Sealine C430, you are spoilt for choice how to spend every precious moment. Each living space on deck is perfectly matched to your ideas of relaxation and entertainment.













The lounge at the bow features plenty of adjustable cushions to provide the perfect space for your relaxing pleasure. You can create one large, flat space or set them up with a backrest for pleasantly comfortable seating. An additional option lets you form two rows of bench seating. Whichever configuration you choose, an optional Bimini protects you from the heat of the day. In the evening, retractable lighting immerses the space in a magical atmosphere.





sunrays have fallen behind the horizon, the perfectly positioned lighting provides an atmospheric effect – turning the cockpit and deck into wondrous spaces of well-being where you can relish every moment of the evening.

Whatever the time of day, your life on board the C430 is a joy. When the last



SEALIN




360 DEGREES OF PLEASURE.

Both levels of the interior are characterised by the ingenious use of glass. The term "360° panoramic view" takes on a completely new meaning in the saloon of the C430. Thanks to the large electric sunroof, you can enjoy a three-dimensional experience.












An eye-catcher in the saloon is the helm console which adds a spectacular touch to the space with its gleaming, chrome fittings. As beautiful as this setting is, it is naturally surpassed by the unforgettable view through the one-piece windscreen. The joy of driving can also be shared by two thanks to the twin pilot seat. By opening the starboard sliding door, the sidewalk and bow can be instantly entered from the helm.











Both cabins feature their own en-suite bathroom with a separate shower. A place of well-being, for relaxing – inspired by the aesthetics of a modern spa resort. Two sources of daylight and select slate material create harmony with nature. The shimmer of high-gloss wood is the binding element between the bathroom and cabin – for a balanced feeling.





IPS DRIVE AS STANDARD

Choose your twin Volvo Penta IPS engines: IPS400, IPS500 or IPS600. The highestperforming engines produce 870 horsepower and achieve a speed of 33 knots.



LAMINATED POWER GRID

The hull reinforcements of the Sealine C430 are elaborately laminated – giving you the advantages of a high-strength boat with a reduced weight.




SEALINE C430 OUTRUN THE ORDINARY

Outstanding boating characteristics are part of the Sealine experience. From the shape of the hull to the engines, we have pulled out all the stops to ensure the C430 gives you special moments on the water.

DEEP V-SHAPED KEEL

-1-

The Sealine C430 hull cuts sharp through the waves. This means the Sealine is exceptionally stable in the water, and you can feel the higher boating comfort as a result.



UPRIGHT STEM

The vertical stem pierces through the waves elegantly. This, in turn, results in more comfort and higher boating pleasure.





PRINCIPAL DIMENSIONS (according to ISO 8666)

13.55 m	44' 5"
11.73 m	38' 5"
4.20 m	13' 8"
4.86 m	15'9"
3.60 m	11'8"
1.07 m	3' 5"
1,100 l	242 UK gal
450 l	99 UK gal
13.42 t	13.21 UK t
В	
12	
	11.73 m 4.20 m 4.86 m 3.60 m 1.07 m 1,100 l 450 l 13.42 t B

ENGINE STANDARD

2 x Volvo Penta IPS400 - Pod Drive

25 knots*

ENGINE OPTIONS

2 x Volvo Penta IPS500 - Pod Drive 30 knots* 2 x Volvo Penta IPS600 - Pod Drive 33 knots*



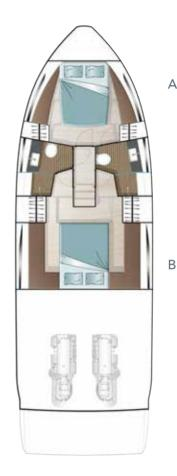
ROOF



MAIN DECK

turnable double helm seat raise and lower bathing platform, with retractable ladder option

TECHNICAL DETAILS



LOWER DECK

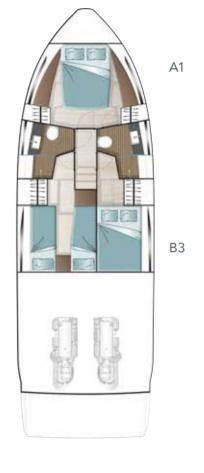
bow cabin with queen size bed, master cabin full beam with queen size bed

standard



LOWER DECK bow cabin with scissors berth option

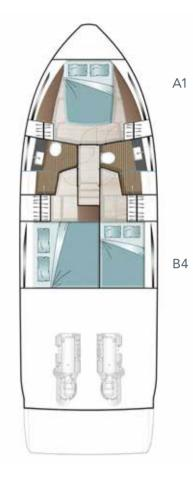
optional



LOWER DECK

aft cabin portside with twin bed and aft cabin starboard side with double bed option

optional



LOWER DECK

aft cabin portside with queen size bed and aft cabin starboard side with double bed

optional

* All performance figures are given in good faith and are intended as an indication. These figures cannot be guaranteed, as top speed is affected in particular by the cleanliness of the hull, conditions of the propellers, weight carried and air/sea temperature. Performance is related also to the optional accessories selected. SEALINE reserves the right to change specifications in line with the company policy of improvement through research and development. Errors and omissions expected. Please check with your dealer for a full list of inclusions.

This brochure is not contractual. The yachts depicted partly comprise special equipment not included in the standard scope of supply. Illustrations may not correspond with current versions. Subject to alterations in design and equipment without notice and errors excepted. Renderings: Solidwave Visualisation. Photos: Nico Krauss. Artwork: smz GmbH







EFTERIOR


GREAT DESIGNERS CREATED YOUR C430. BE ONE OF THEM.

There are countless ways to kit out the interior of your yacht. No matter what materials you choose: Quality will always be first class. Carefully selected fabrics, exquisite floorings and a wide range of well-balanced colours create an ambience you'll enjoy anew every day.
















GERMAN PRECISION AND PASSION FOR THE SEA. THAT'S WHAT A SEALINE IS MADE OF.


In 2013, the Sealine brand found a worthy new home on the German Baltic coast. At our shipyard in Greifswald, we have perfected the interplay between state-of-the-art manufacturing techniques and skilled employees.

The outstanding people in our team perform their work with enormous experience, a deep understanding of the customer and great dedication.

In addition, we are thrilled to cooperate with our British partner Bill Dixon. Working closely with our concept design team, the award-winning naval architect is creating a new range of innovative Sealine models.

Above all, we believe that what holds true for the experienced boater, also holds true for us as boat builders. Beyond the individual skill, there is something which genuinely binds all of us at Sealine: A great passion for the sea.









www.sealine.com

Sealine Ladebower Chaussee 11 D-17493 Greifswald